


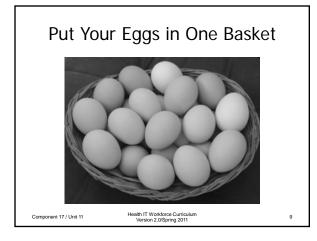


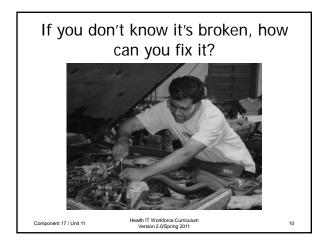
Building a High Performance Team – 5 Simple Steps		
1. Master your own destiny		
2. Put your eggs in one basket		
3. If you don't know it's broken, how can you fix it?		
4. Proper practice prevents poor performance		
5. A stitch in time		
Component 17 / Unit 11 Health IT Workforce Curriculum Version 2.0/Spring 2011	7	
























Activity I : Building a High Performance Team Now that you have reviewed these Five Simple Steps for building a high performance team, develop a plan to put these steps into action. Be specific with each component as you create a case for developing a new team. You pick the mission and plan the development of a team that could reach high performance standards.

What steps are easiest for you? Why? Which ones are most difficult? Why?

Component 17 / Unit 11

Health IT Workforce Curriculum Version 2.0/Spring 2011 13

	urturing a High formance Team	
Organization	al Structure	
Individual Member Contribution		
Team Proces	ses	
Component 17 / Unit 11	Health IT Workforce Curriculum Version 2.0/Spring 2011	14